



Give your home a timeless facade

✓ factory applied colour \checkmark low maintenance \checkmark easy to install

www.cedral.co.uk



TIMELESSLY BEAUTIFUL FACADES

Ideal for new-build and renovation projects

A sustainable and contemporary material, Cedral is ideal for renovations and new build projects and can be used across the whole or a part of your house, helping to create a stunning individual look to your home.

Hard as stone, workable as wood

Thanks to the multilayer fibre structure, the fibre cement planks combine the durability of stone with the design flexibility of wood.

The planks are available in a range of colours with a timber effect finish and a modern, textured look.

4	The DNA of Cedral	12 Cedral colours
4	Key benefits	14 Cedral projects
6	Choose your finish	22 Installation solution
8	Lap or Click	25 Ventilation
10	Orientation and colour	26 Cedral Board



The DNA of Cedral

The natural origins of Cedral

Cedral facade is a high quality and durable fibre cement plank, produced using natural raw materials: cement, water and wood fibres. These planks can create a beautiful contemporary or traditional look that will last a lifetime.



Key benefits

Choose from a range of colours

Cedral planks are available in a wide range of colours and can be placed both vertically and horizontally.

A full range of trims and accessories offers a complete system.

Let your creativity run free and give your house a personal colourful touch.

A durable facade

A Cedral facade helps to protect your home against the harshest weather conditions.

Cedral has excellent water, UV and frost resistant properties.

The fibre cement planks are also resistant to rot and immune to attack by fungi, bacteria, insects and vermin, ensuring your facade will stand the test of time.











Achieves a top fire rating

Did you know that our building materials have an excellent reaction to fire rating. Officially the classification is A2-s1,d0. Being part of the A group means our materials have no restriction on where they can be used, and in some countries can be considered as non-combustible. The s1 rating is the highest level of performance against generating smoke, while the d0 rating means that the material does not produce flaming droplets. In short they are non-flammable.

Perfect for renovation

Fibre cement cladding is the ideal material for the renovation of a facade. It will cover imperfections and protect newly installed insulation, resulting in a professionally finished aesthetic. The cladding is installed to the outside of your home ensuring minimal disruption during your renovation project.

Low maintenance

During production, the Cedral planks are coated with layers of UV resistant paint. The material is dimensionally stable and rot resistant, so does not require regular maintenance. Wash off occasionally with soapy water to help keep your facade looking as good as new.

Easy to install

The support structure for a Cedral facade is simple: vertical battens with a centre-to-centre distance of up to 60 cm. The Cedral range also includes colour matched trims and touch up paint to complete your facade beautifully.

Bespoke screws and clips ensure quick and easy installation, creating a flawless finish.

Choose your finish

Do you want a timber effect or a flat, smooth facade?

All colours are available in a wood effect or a smooth, modern finish. Please refer to pages 12-13.







Will you go for Lap or Click?



Cedral Lap Installed in a traditional shiplap style, giving your facade beautiful, deep shadow lines.

Length3600 mmWidth190 mmThickness10 mmWeight per plank11,2 kg





Cedral Click The Cedral Click facade is a flush fitting, tongue and groove cladding board, providing a contemporary look

Length 3600 mm Width 186 mm Thickness 12 mm Weight per plank 12,2 kg





Cedral Click Horizontal

Cedral Click Vertical



Cedral Click Smooth C05 Grey



Cedral Lap Wood Van den Berg Kruisheer Elffers Architecten COI White, CO4 Dark Brown, C61 Burnt Red

Does horizontal or vertical suit your project best?

You can install Cedral Lap and Cedral Click horizontally and vertically, in a number of design options.

One colour or with accents?

With a Cedral facade, you have the freedom to create stand-out projects.

Choose the right colour for your project

The Forest range



The Mineral range



Cedral Lap can be supplied in a range of 21 factory applied colours and 2 woodstain finishes providing an aesthetic option to suit most project requirements.

Cedral Click and Cedral Click Smooth finishes can be supplied in a range of 7 factory applied colours. Other colours within the range, bespoke colours and Cedral Click Smooth are subject to minimum order quantities and extended lead times.

For your nearest stockist, visit cedral.co.uk

The Earth range



The Ocean range



Cedral Board

Cedral Board is an impact resistant, durable and flat board, ideal for soffits and fascias.

Cedral Board is available in 9 colours and in the following sizes:


- 2500mm × 200mm 2500mm × 400mm 2500mm × 300mm
- Cedral Click and Cedral Click Smooth standard factory-applied colour range.
- * Not available for Cedral Click or Cedral Click Smooth.
- ** Cedral Click and Cedral Click Smooth may be subject to minimum order quantities and extended lead times.
- t Cedral Board is available in these colours.
- Cedral Lap in Light Oak and Dark Oak is designed to mimic the appearance of stained natural wood and, as such, a variation in the colour and shade is part of the effect inherent in the material design.



Please note: the colour photographs above are for reference only and we recommend you request a sample.

Cedral facade projects

Private house Cedral Lap Wood C05 Grey





Private lakeside dwelling Architectural firm S.H.M. van der Linde BV Cedral Click Wood C04 Dark Brown













Architect: Scandia Hus Cedral Click Wood C05 Grey







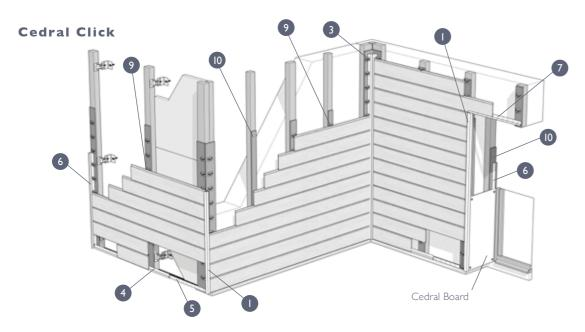


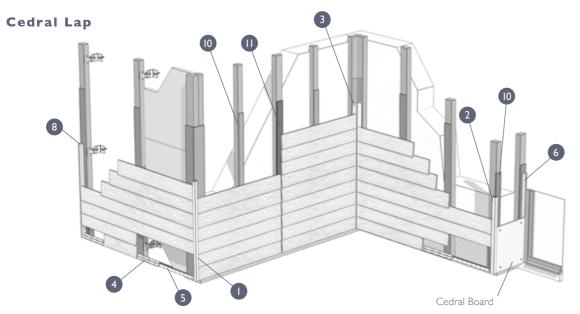




Period house Architectural contrast on new extension Cedral Click Smooth C05 Grey

Complete installation solutions

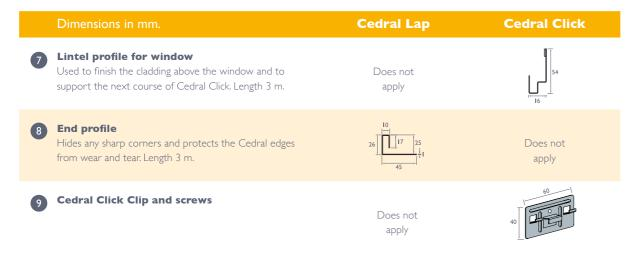




Aluminium profiles and accessories

We offer a complete range of colour matched aluminium profiles for Cedral Lap and Cedral Click.

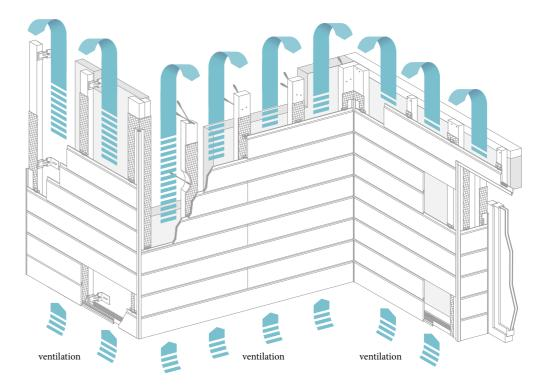
Dimensions in mm.	Cedral Lap	Cedral Click
External corner (symmetrical) This profile can be used as finishing external corners. Length 3 m.	$\begin{array}{c c} & & & \\ 31 & & & \\ 31 & & & \\ 35 & & & \\ 1 & & & \\ 25 & & & \\ 25 & & & \\ 25 & & \\ 25 & & \\ \end{array}$	$20 \boxed{1} \boxed{1} \frac{20}{34} \boxed{1} \frac{1}{34} \frac{1}{15}$
2 External corner (asymmetrical) This profile can be used as finishing external corners. Length 3 m.	$\begin{array}{c} 3I \\ 3I \\ 34 \\ \hline \\ 13 \\ \hline \\ 14 \\ 14$	Not required for Click
3 Internal corner To finish the corner where Cedral meets on an internal corner, forming a seal between the trim and the corner. Length 3 m.		
External Corner Junction Used as a corner joining piece. Only available in black. Length 300 mm.	28	
Start profile horizontal installation Used to start a horizontal cladding run of the façade planks. Length 3 m.	$30 \boxed{\begin{array}{c} - & \\ 30 \\ \hline \\ - \\ \hline \\ \hline \\ \hline \\ \hline \\ \hline \\ 10 \\ \hline \\ \hline \\ 10 \\ \hline \\ \hline \\ 1 \\ \hline \\ 1 \\ \hline \\ 1 \\ \hline \\ 9 \\ \hline \\ 1 \\ 1$	
Start profile vertical installation Used to start a vertical cladding run. Length 3 m.	Does not apply	<u> </u>
 Perforated closure Shields the air cavity against pest infestation and debris. Finish in aluminium or black lacquered aluminium. Length 2.5 m. 	30 40, 50, 70 of 100	30 40, 50, 70 of 100
6 Connection profile End trim to finish Cedral when used as a single piece on a window reveal or soffit. Length 3 m.		



Cedral Board profiles and accessories

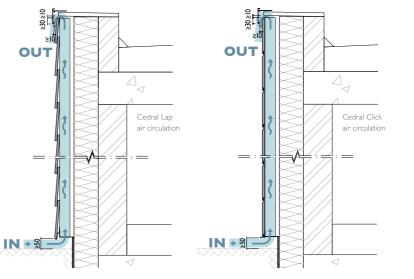
Dimensions in mm.	Cedral Lap	Cedral Click
• External corner Cedral Click Can be used as an external corner profile when finishing around a window or when using as a soffit or fascia.	Does not apply	$20 \boxed[1]{1} \frac{100}{100} 100$
2 External corner (asymmetrical) Can be used as an outer corner profile when finishing a window with Cedral Board in combination with Cedral Lap.	$3I \boxed{[} 1] 1 1 1 1 1 1 1 1 1 1 1 1 1 1 1 1 1 1$	Does not apply
Ventilation profile Provides ventilation behind Cedral Board and the sealing of the joints at eaves and buoy edges.		Does not apply
6 Connection profile End trim to finish Cedral when used as a single piece on a window reveal or soffit.		

The importance of ventilation



To ensure the best results and longevity of your facade, you must always have good ventilation

Use a perforated closure at the bottom and top of the facade, above doors and above and below windows.





Cedral Soffit and Fascia Board The perfect finish

To perfectly complement your home, Cedral also offers Cedral Soffit and Fascia Board in the same painted colours as Cedral Lap and Cedral Click.

This publication is based on the latest data available at the time of printing. Due to product changes, improvements and other factors, the Company reserves the right to change or withdraw information contained herein without prior notice. For specific applications users should refer to the Technical Support Department and relevant Standards and Codes of Practice for guidance. The photography shown in the document should not necessarily be taken as recommendations of good practice. The printing process restricts the exact representation of colours. For true colour reference, please request product samples.

This document is protected by International copyright laws. Reproduction and distribution in whole or in part without prior written permission is strictly prohibited. Cedral is a registered of Etex NV or an affiliate thereof. Any use without authorisation is prohibited and may violate trademark laws.

27





Do you need a free colour sample?

Are you looking for a Cedral facade installer?

Do you want a quote from a stockist or professional in your area?

For all this and more, visit www.cedral.co.uk



Tel 01283 501555 Email infouk@etexgroup.com Etex (Exteriors) UK,Wellington Road, Burton-upon-Trent, Staffordshire DE14 2AP

